


HOW TO CREATE BOOKING

- 1. Login to TAG Delivery
- 2. Go to My Bookings > Book Now
- 3. Select type of waybill



- A. Online Waybill customer prints the waybill after creating a booking.
 - > Select drop-off type

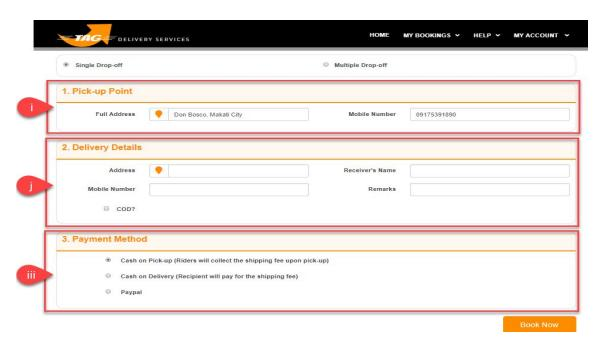


- > Enter the following information then click "Book Now"
 - i. Pick-up point
 - ii. Delivery Details

For multiple Drop-off, click

+ Add New Address for multiple delivery

iii. Payment Method



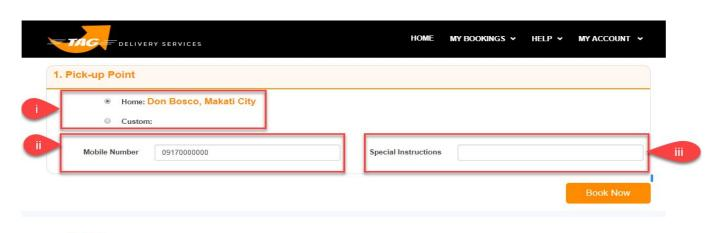
> On success booking Page, Click



Tip: Clicking

will display google maps.

- B. Manual Waybill customer will write manually on the waybill provided by the rider.
 - Enter the following information then click "Book Now"
 - i. Pick-up point
 - Home : default pick-up location
 - Custom : Enter different pick-up location.
 - ii. Mobile Number
 - iii. Special Instruction (if any)



Tip: Clicking will display google maps.